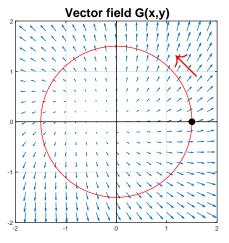
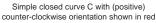
MATH 253 'Big' Quiz 12 Name:

Instructions: (15 points total) Show all work for credit. You may use a single formula sheet which should be handed in with your quiz.

1. (3 pts.) Consider the 2-dimensional vector field $\mathbf{G}(x, y)$ shown to the left below:



Is the vector field $\mathbf{G}(x, y)$ conservative or not? Explain briefly.



2. (5 pts.) Consider the 2-dimensional vector field

$$\mathbf{F}(x,y) = \langle 2x + y, \, x + 3y \rangle \,.$$

Find the work done by the vector field \mathbf{F} in moving a particle along the line segment from P(1,1) to the Q(2,0).

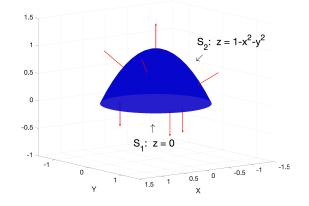
3. (7 pts.) Consider the electrical field

$$\mathbf{E}(x, y, z) = \langle y, x, z \rangle.$$

By Gauss' Law, the net charge enclosed by a closed surface equals the electical flux through the surface S:

Net charge enclosed by
$$S = \epsilon_0 \iint_S \mathbf{E} \cdot d\mathbf{S}$$
.

Find the value of the flux integral across the surface S bounded by $z = 1 - x^2 - y^2$ and the xy-plane as directed. Let $S = S_1 \cup S_2$ as shown in the figure. Some normal vectors to the surface S are shown in red.



(a) (2 pts.) Carefully and succinctly justify that

$$\epsilon_0 \iint_{S_1} \mathbf{E} \cdot d\mathbf{S} = 0$$

by considering the surface S_1 (disk in xy-plane defined by z = 0) and the electrical field **E**. Answer: The flux integral through S_1 is zero because

(b) (5 pts.) From (a) and Gauss' Law, you now know that the net charge enclosed by S is

$$\epsilon_0 \iint_{S_2} \mathbf{E} \cdot d\mathbf{S}.$$

Compute this flux integral. (Next page is blank for additional work.)